Real Estate Information System (REALIS)

Internet-based system that gives subscribers access to information on Singapore's real estate market anytime, anywhere

Comprehensive and detailed property data

Wide range of information on the private residential, commercial and industrial* property sectors in Singapore



Timeseries Database

- More than 500 time series
- Statistics include price and rental indices, sales and launches, stock and vacancy, and supply in the pipeline



Transaction Database

 Unit-level sale transaction information including address, type of sale, transacted price, date of sale, tenure, unit size



Rental Database

 Rental information for private residential properties (unit-level) and commercial properties (up to street-level)



Developers' Sales Database

 Information on launches and sales for private residential and executive condominium projects



Project Database

- Information on commercial and private residential projects in the pipeline and newly completed private residential projects
- Statistics include number of units by construction, completion and sale statuses



Stock Database

 Information on stock and vacancy of private residential (by number of units) and commercial properties (by floor space)





Real Estate Information System (REALIS)

Internet-based system that gives subscribers access to information on Singapore's real estate market anytime, anywhere

User-friendly features for easy data search and analysis

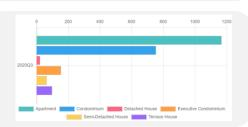


User-friendly search function

Intuitive search function to allow easy retrieval and downloading of information

Data visualisation & analysis tools

Data can be analysed quickly with the use of charting, tabulation and other analysis functions





Dashboard feature

Favourite data can be pinned to a customizable dashboard to be viewed upon login

Frequently used data reports

Various frequently used reports can be downloaded easily (in Excel format) for further analysis

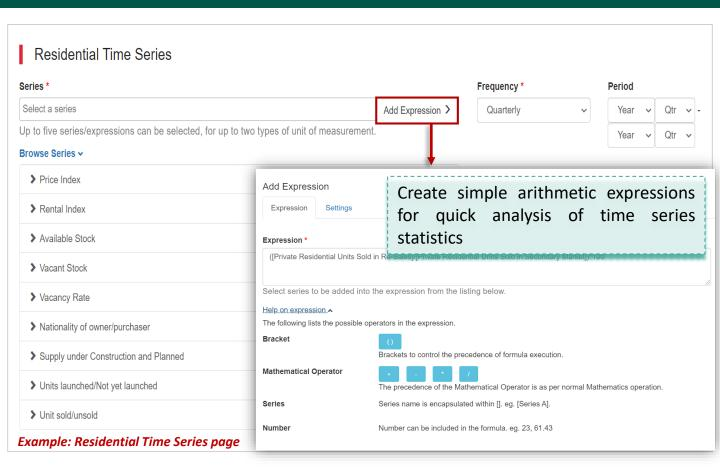




Responsive web design

Website adapts to all screen sizes and resolutions





Type of time series statistics available

Prices & Rentals

- Price Index
- Rental Index

Stock & Vacancy

- Available Stock
- Vacant Stock
- Vacancy Rate
- Nationality of Owner (For Private Residential Properties)

Supply in the Pipeline

- Supply Under Construction & Planned
- Sales & Launches (For Private Residential Properties)

Different categories of time series statistics available

Private Residential

- By Type of Property: Landed, Non-Landed, Executive Condominium
- By Market Segment: Core Central Region
 Outside Central Region, Rest of Central Region

Commercial

- By Type of Property: Office, Retail, Hotel (Private Sector only)
- **By Location:** Region & Sub-region (e.g. Central Area, Central Region, Downtown Core)

Viewing of time series statistics in graphical or tabular formats

Download the time series data in either tabular (e.g. Excel files) or graphical format (e.g. JPG files)

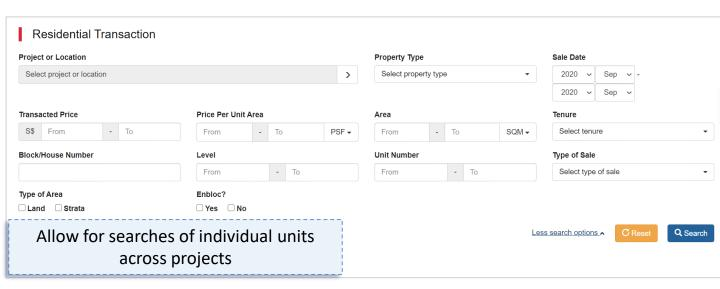


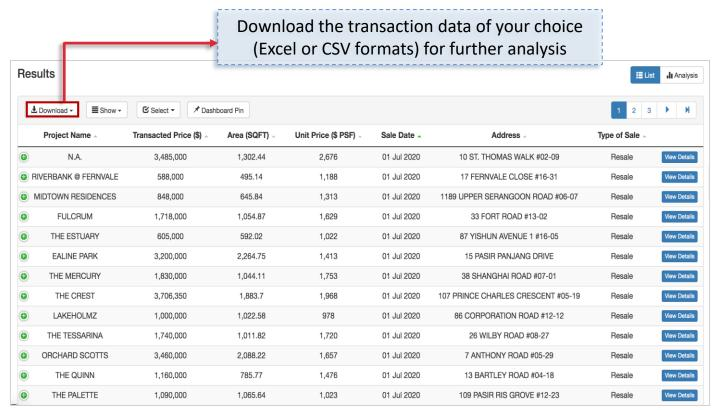
Add your favourite Time Series to watchlist or to pin it to your dashboard for quick access to the time series.

Transaction data for private residential, commercial and industrial properties

Property Types available

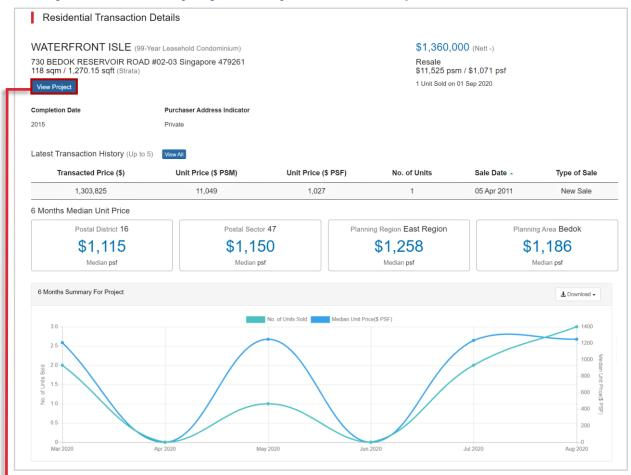
- Private Residential: Landed, Non-landed, Executive Condominium
- Commercial: Office, Retail
- Industrial: Factory, Warehouse, Business Park





Example: Residential Transaction Results

View further details of a particular project or unit (e.g. Past transactions, Summary statistics for project for past 6 months)

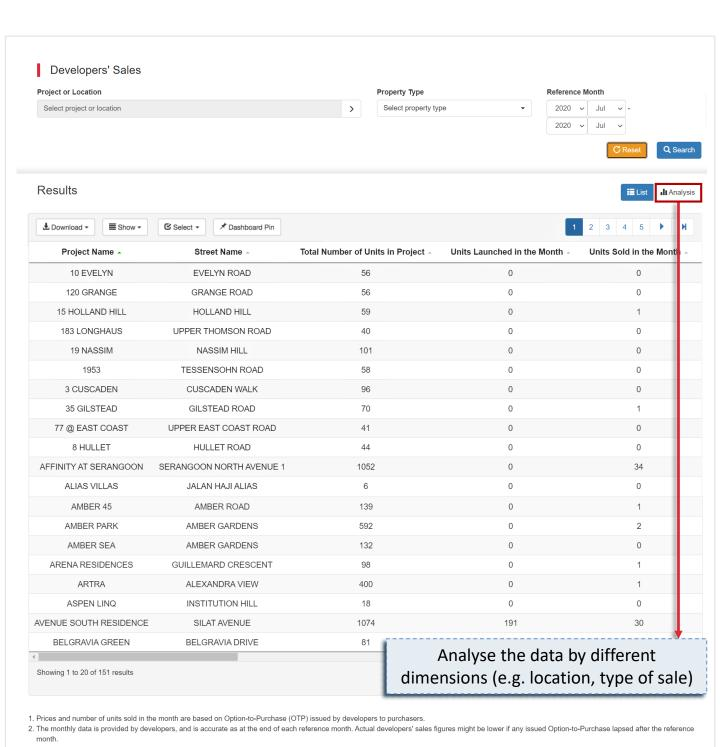


View historical transaction and rental records for a project at one glance.

ransacted Price(\$)	Unit Price(\$ PSF)	No. of Units	Area (SQM)	Type of Area	Sale Date -	Type of Sale	Purchaser Address Indicator	
1,360,000	1,071	1	118	Strata	01 Sep 2020	Resale	Private	View
1,355,000	1,176	1	107	Strata	31 Aug 2020	Resale	Private	View
738,888	1,248	1	55	Strata	25 Aug 2020	Resale	Private	View I
1,220,000	1,288	1	88	Strata	21 Aug 2020	Resale	Private	View I
1,168,000	1,233	1	88	Strata	27 Jul 2020	Resale	HDB	View I

Monthly Rent (\$)	No. of Bedroom (for non-landed)	Floor Area (SQM)	Lease Commencement Date -	
2,750	2	100 - 110	Aug 2020	View Details
2,200	1	50 - 60	Aug 2020	View Details
2,150	1	50 - 60	Aug 2020	View Details
2,100	1	50 - 60	Aug 2020	View Details
2,700	2	90 - 100	Aug 2020	View Details

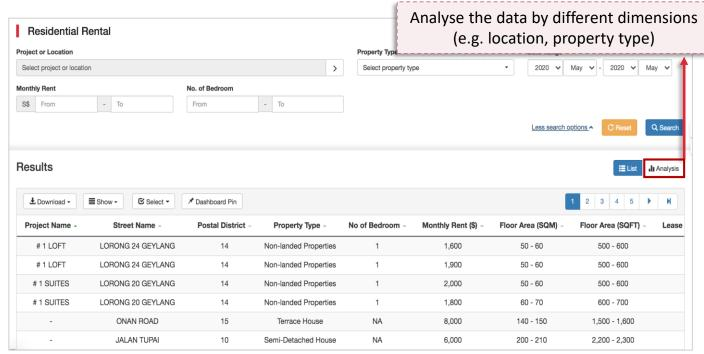
Access to monthly data on the number of units launched, sold and unsold for private residential and executive condominium projects



Property Types available

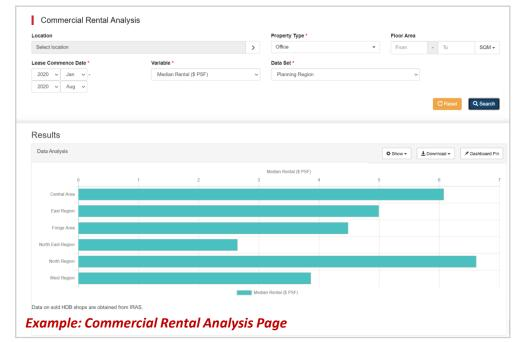
- Private Residential: Landed, Non-landed, Executive Condominium
- Commercial: Office, Retail, Shophouse, HDB Sold Shop

Unit level rental information as well as aggregated information (on a project level) available for viewing for private residential properties



Example: Residential Rental Search Page

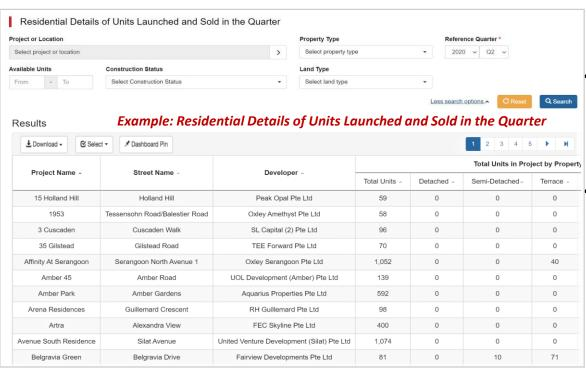
Aggregated office & retail rental information is also available for use and for data analysis purposes



Project Database

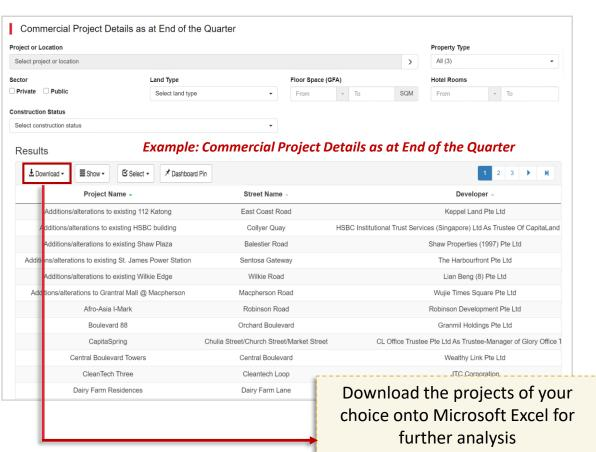
Quarterly update of information on commercial & private residential projects (including Executive Condominiums) which are newly completed or under development.

Search for projects by project name and project details such as project type, location, size of project, land type and construction status

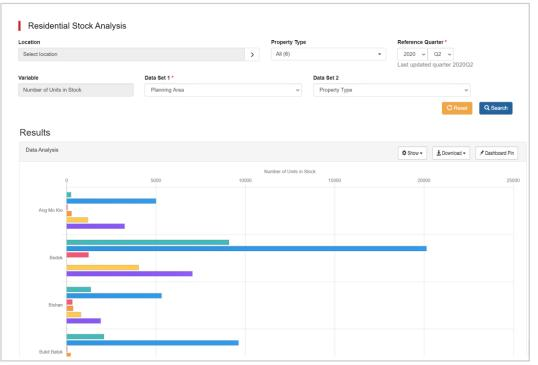


Property Types available

- Residential: Landed, Non-landed, Executive Condominium
- Commercial:
 Office,
 Retail, Hotel



Search and analyse data by property type/location and floor space/vacancy rate (for commercial properties)

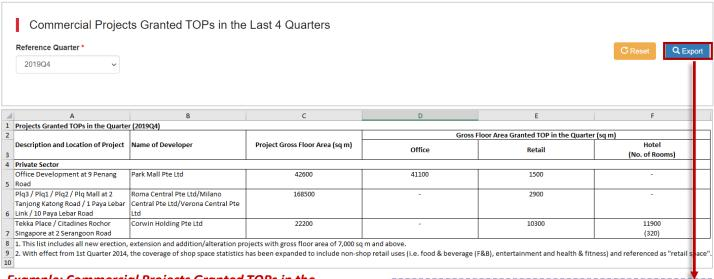


Property Types available

- Residential: Landed (detached, semidetached, terrace), Non-landed (Apartment, Condominium, Executive Condominium)
- Commercial: Office, Retail

Example: Residential Stock Analysis

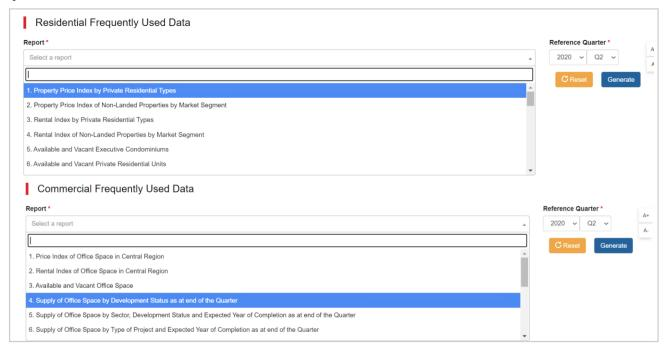
Access to listing of residential and commercial projects completed in the last 4 quarters



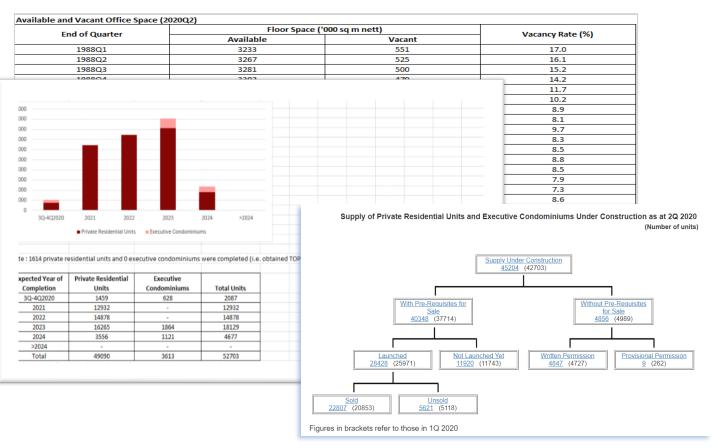
Example: Commercial Projects Granted TOPs in the Last 4 Quarters Page

Download the listing onto Microsoft Excel for further analysis

Frequently Used Data reports for both private residential and commercial properties are available for users to download



Reports are available in both compiled tables and compiled charts format





Real Estate Information System (REALIS)



For more information,
please email
REALIS customer support
at
ura_realis@ura.gov.sg

for consecutive subsequent days

Subscription Plans

Enjoy 50% discounts on subscription fees for second and subsequent accounts.

Account	Fees
Annual Account (1st account)	\$1,800 per year
Annual Account (2 nd and subsequent accounts)	\$900 per year per account
Daily Account	\$80 / day for the first day; \$40 / day